

Treasury Board of Canada Secretariat

Secrétariat du Conseil du Trésor du Canada



## The Policy on Results

Results Division Expenditure Management Sector Treasury Board of Canada Secretariat October 24<sup>th</sup>, 2019

## Who are we?



• Is the **employer** for the federal government

A New Policy

The Policy on Results (2016) is an important step in instilling a **strengthened culture of measurement**, **evaluation**, and **innovation** in program and policy design and delivery.

It supports a strong **focus on results**, enabling Cabinet committees and individual ministers to: ...



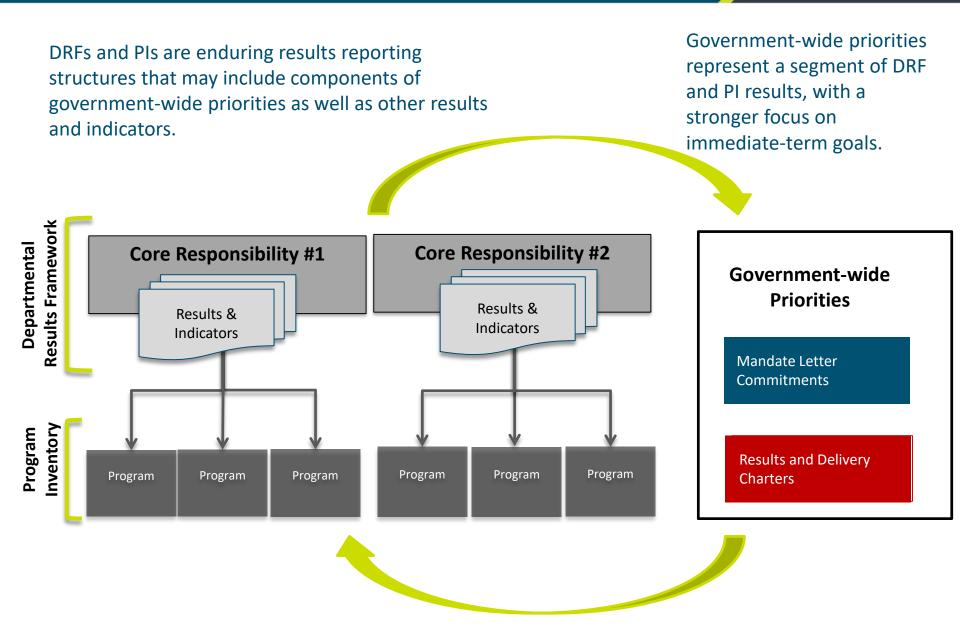
Track and report on the progress of commitments

Assess the effectiveness of our work

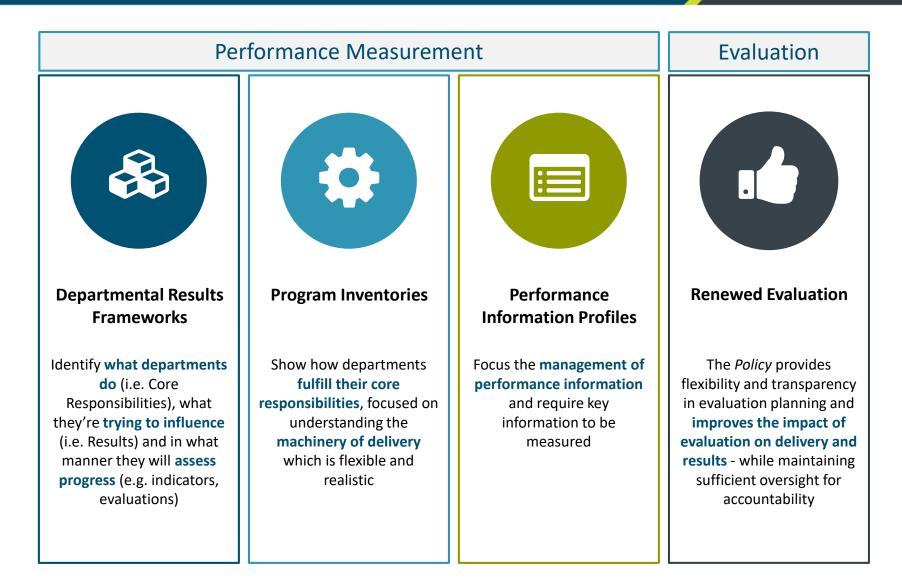


Align resources with priorities

#### **Relationship between PCO and TBS**



## What the Policy Brings



## Requirements and Exemptions Specific to Large and Small Departments and Agencies\*

Governance and Roles under the Policy on Results	Required of Large Departments?	Required of Small Departments?
Performance Measurement and Evaluation Committee	$\checkmark$	$\checkmark$
Maintain a performance measurement function	V	No
Maintain an evaluation function	√	No
Head of Performance Measurement	$\checkmark$	$\checkmark$
Head of Evaluation	√	$\checkmark$
That the Head of Performance Measurement and the Head of Evaluation demonstrate competencies set by TBS	$\checkmark$	No

\*SDA's are organizations that have reference levels including revenues credited to the vote of less than \$300 million per year.

# Requirements and Exemptions Specific to Large and Small Departments and Agencies\*

Other Requirements under the Policy on Results	Required of Large Departments?	Required of Small Departments?
Develop a five-year evaluation plan	$\checkmark$	No
Conduct an annual evaluation exercise	✓	$\checkmark$
Annual release of planned five-year evaluation coverage	$\checkmark$	$\checkmark$
Rationale for spending and programs not scheduled for evaluation	✓	No
Flexibility of coverage, frequency and core issues for evaluation	$\checkmark$	$\checkmark$
Neutral assessment of evaluation function every five years	$\checkmark$	No
Departmental Results Framework	$\checkmark$	$\checkmark$
Program Inventory	$\checkmark$	$\checkmark$
Performance Information Profile	$\checkmark$	$\checkmark$

\*SDA's are organizations that have reference levels including revenues credited to the vote of less than \$300 million per year.

#### How Results Are Being Used

		Canadians & Parliament	Helps provide an understanding of how money is spent and helps hold the government to account
Public Reporting	_		1
		Deputy Heads	Provides information on what is working and what needs to be improved
		Program Managers	Helps monitor and manage programs
		CFOs &	Helps monitor and validate
		Financial	departmental expenditure and
Monitoring and		Managers	costing by programs
Management		Central Agencies	Helps to make decisions on allocating resources to departments

#### GC InfoBase: Interactive Information Platform



#### GC InfoBase: Financial Information Trend

Organization ▲∇	Program ∆∇	2015-16 - Expenditures ∆∇	2016-17 - Expenditures ∆∇	2017-18 - Expenditures ∆∇	2019-20 - Planned Spending ∆▽	2020-21 - Planned Spending ∆▽	2021-22 - Planned Spending ∆∇
Department of Canadian Heritage	Sport	219,677	210,651	219,442	0	0	0
Department of Canadian Heritage	Arts	110,935	194,522	202,745	0	0	0
Department of Canadian Heritage	Cultural Industries	298,962	303,728	309,422	0	0	0
Department of Canadian Heritage	Heritage	28,745	30,313	38,215	0	0	0
Department of Canadian Heritage	Attachment to Canada	96,963	149,879	196,598	0	0	0
Department of Canadian Heritage	Engagement and Community Participation	45,728	50,727	83,470	0	0	0
Department of Canadian Heritage	Official Languages	358,867	365,929	364,305	0	0	0
Department of Canadian Heritage	Multiculturalism	3,685	10,067	0	0	0	0
Department of Canadian Heritage	Arts	0	0	0	152,870	151,722	146,970
Department of Canadian Heritage	Cultural Marketplace Framework	0	0	0	26,026	25,697	24,596
Department of Canadian Heritage	Cultural Industries Support and Development	0	0	0	296,000	294,066	294,153
Department of Canadian Heritage	National Celebrations, Commemorations and Symbols	0	0	0	36,079	36,013	36,013
Department of Canadian Heritage	Community Engagement and Heritage	0	0	0	22,077	22,056	22,056

#### GC InfoBase: FTEs Information Trend

Organization ▲ ▽	Program ∆▽	2013-14 Actual FTEs ∆♡	2014-15 Actual FTEs ∆♡	2015-16 Actual FTEs ∆♡	2016-17 Actual FTEs ∆♡	2017-18 Actual FTEs ∆♡	2019-20 Planned FTEs ∆∇	2020-21 Planned FTEs ∆∇	2021-22 Planned FTEs ∆▽
Department of Canadian Heritage	Sport	128	121	109	95	93	0	0	0
Department of Canadian Heritage	Arts	115	124	128	136	140	0	0	0
Department of Canadian Heritage	Cultural Industries	248	237	233	238	247	0	0	0
Department of Canadian Heritage	Heritage	176	144	127	121	125	0	0	0
Department of Canadian Heritage	Attachment to Canada	141	183	207	208	210	0	0	0
Department of Canadian Heritage	Engagement and Community Participation	103	104	126	128	203	0	0	0
Department of Canadian Heritage	Official Languages	149	144	151	146	143	0	0	0
Department of Canadian Heritage	Multiculturalism	0	0	10	22	0	0	0	0
Department of Canadian Heritage	Arts	0	0	0	0	0	140	140	140
Department of Canadian Heritage	Cultural Marketplace Framework	0	0	0	0	0	129	130	130
Department of Canadian Heritage	Cultural Industries Support and Development	0	0	0	0	0	145	145	145
Department of Canadian Heritage	National Celebrations, Commemorations and Symbols	0	0	0	0	0	148	147	147
Department of Canadian Heritage	Community Engagement and Heritage	0	0	0	0	0	53	52	52
Department of Canadian Heritage	Preservation of and Access to Heritage	0	0	0	0	0	125	125	125

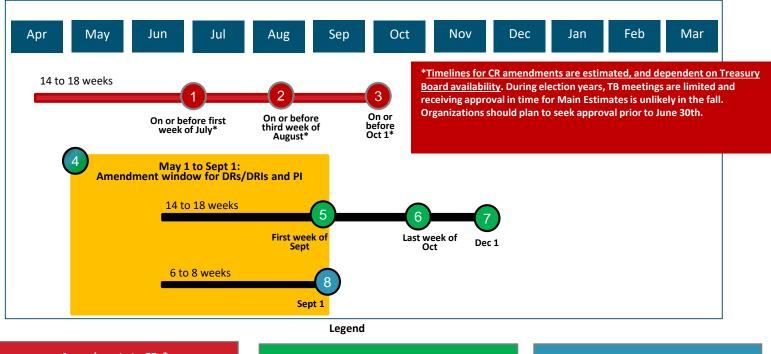
11

### Departmental Results Framework and Program Inventory Amendment (Updated for 2020-2021)

- What? Two overarching amendment processes:
  - Departmental Results (DRs) and Departmental Results Indicators (DRIs)
  - Program Inventories (PIs); structural and non-structural
- When? Window for organizations to submit changes May 1<sup>st</sup> to Sept. 1<sup>st</sup>
- Why? In order for changes to be reflected in the Main Estimates, Part III Estimates and GC InfoBase, specific key timelines must be met
- Who? Submit proposed changes to Program Sector (and Results Division)
- How? A few notes:
  - TBS will provide organizations with a Word document containing their authoritative DRF and PI structures (moving away from previous templates)
  - Streamlined amendments (no distinction between Major and Minor)
  - Organizations seeking multiple amendments to their DRF are encouraged to bundle these revisions into a single request for the year (same for PI changes)

Process for amending reporting structures for Crown Corporations, Parliamentary Entities and Agents of Parliament has been clarified

#### Visual timeline



#### Amendments to CRs\* and accompanying DRs and DRIs

#### Amendments to DRs / DRIs (only)

#### Amendments to the PI

- 1 Draft documents to TBS
- 2 Final signed Ministerial package to TBS
- 3 Treasury Board approval

- 4 TBS opens amendment window
- 5 Draft documents to TBS
- 6 Final package to TBS
- 7 Secretary approval

- 4 TBS opens amendment window
- 8 Revised PI information to TBS

A

Organizations seeking to make multiple amendments to their DRF are encouraged to bundle these revisions into a <u>single request for the year</u>. Similar bundling should occur for PI amendments.

#### **Important Reminders**

To ensure that amendments to the DRF and PI are effectively coordinated and reflect the view of all relevant partners, organizations are <u>strongly</u> <u>encouraged</u> to engage and consult both internally and with TBS



#### **Contacts and Resources**



#### **Results Mailbox**

(results-resultats@tbs-sct.gc.ca)



http://www.tbs-sct.gc.ca See Policy on Results



GC InfoBase (https://www.tbs-sct.gc.ca/ems-sgd/edb-bdd/index-eng.html)



#### The Results Portal

(http://www.gcpedia.gc.ca/wiki/The\_Results\_Portal)